

UG65

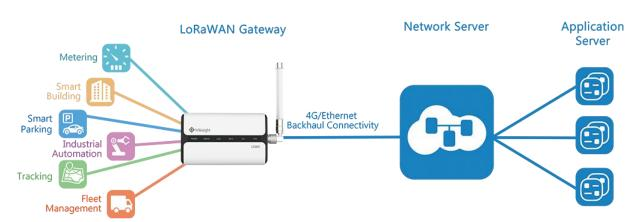
LoRaWAN® Gateway



UG65 is a robust 8-channel indoor LoRaWAN® gateway. Adopting SX1302 LoRa chip and high-performance quad-core CPU, UG65 supports connection with more than 2000 nodes. UG65 has line of sight up to 10km and can cover about 2km in urbanized environment, which is ideally suited to smart office, smart building and many other indoor applications.

UG65 supports not only multiple back-haul backups with Ethernet, Wi-Fi and cellular, but also has integrated mainstream network servers (such as TTN, ChirpStack, etc.) and built-in network server and Milesight IoT Cloud for easy deployment.

Application Example

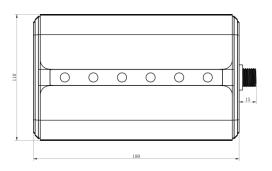


Features

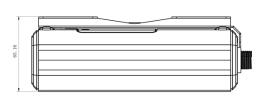
- Quad-core industrial processor with big memory
- Equip with SX1302 chip, handing a higher amount of traffic with lower consumption
- 8 half/full-duplex channels
- IP65 enclosure and industrial design for parts of outdoor environment applications like eaves
- Desktop, wall or pole mounting (optional)
- Multi backhaul backups with Ethernet, cellular (4G/3G) and Wi-Fi

- Devicehub and Milesight IoT Cloud provide easy and centralized management of remote devices
- Enable security communication with multiple
 VPNs like IPsec/OpenVPN/L2TP/PPTP/DMVPN
- Compatible with mainstream network servers like TTN, ChirpStack, etc.
- Built-in network server and MQTT/HTTP/HTTPS
 API for easy and quick deployment
- Embedded Python SDK for users secondary development

Dimensions(mm)







Specifications

Hardware System		
CPU	Quad-core 1.5 GHz, 64-bit ARM Cortex-A53	
Memory	512 MB DDR4 RAM	
Flash	8 GB eMMC	
LoRaWAN		
Antenna	2 × Internal Antennas	
	(Optional: 1 \times 50 Ω N-Female External Connector)	
Channel	8 (Half/Full-duplex)	
Frequency Band	CN470/IN865/EU868/RU864/US915/AU915/KR920/AS923	
Sensitivity	-140dBm Sensitivity @292bps	
Output Power	27dBm Max	
Protocol	V1.0 Class A/Class C and V1.0.2 Class A/Class C	

Ethernet Interface				
Port	1 × RJ45 (PoE PD supported)			
Physical Layer	10/100/1000 Base-T (IEEE 802.3)			
Data Rate	10/100/1000 Mbps (Auto-Sensing)			
Interface	Auto MDI/MDIX			
Mode	Full or Half Duplex (Auto-Sensing)			
Wi-Fi Interface				
Antenna	Internal Antenna			
Standards	IEEE 802.11 b/g/n, 2.4GHz			
Mode	AP or Client mode			
Security	WPA/WPA2 authentication, WEP/TKIP/AES encryption			
	802.11b: 18 dBm +/-2.0 dBm (11 Mbps)			
	802.11g: 15 dBm +/-2.0 dBm (6 Mbps)			
	802.11g: 15 dBm +/-2.0 dBm (54 Mbps)			
Tx Power	802.11n@2.4 GHz: 14 dBm +/-2.0 dBm (MCS0_HT20)			
	802.11n@2.4 GHz: 14 dBm +/-2.0 dBm (MCS7_HT20)			
	802.11n@2.4 GHz: 13 dBm +/-2.0 dBm (MCS0_HT40)			
	802.11n@2.4 GHz: 13 dBm +/-2.0 dBm (MCS7_HT40)			
Cellular Interface (C	Optional)			
Antenna	Internal Antenna			
SIM Slot	1 (mini SIM-2FF)			
Others				
Reset Button	1 × RST			
Console Port	1 × Type-C			
LED Indicators	1×POWER, 1×STATUS, 1×LoRa, 1×Wi-Fi, 1×LTE, 1×ETH			
Built-in	Watchdog, RTC, Timer			
Software				
Nationals Dustants	PPPoE, SNMP v1/v2c/v3, TCP, UDP, DHCP, DDNS, HTTP, HTTPS, DNS,			
Network Protocols	ARP, SNTP, Telnet, SSH, MQTT, etc.			
VPN Tunnel	OpenVPN/IPsec/PPTP/L2TP/GRE/DMVPN			
Firewall	ACL/DMZ/Port Mapping/MAC Binding/URL Filter			
Management	Web, CLI, SMS, On-demand dial up, DeviceHub, Milesight IoT Cloud			
Reliability	WAN Failover			
Power Supply and Consumption				
Power Innut	1 DC lack Connector for 9-24 VDC nower supply			

Power Input

1. DC Jack Connector for 9-24 VDC power supply

	2. 1 × 802.3 af PoE input		
Power Consumption	Typical 2.9 W, Max 4.2 W		
Physical Characteristics			
Ingress Protection	IP65		
Dimensions	180 x 110 x 56.5 mm (7.09 x 4.33 x 2.22 in)		
Installation	Desktop, Wall or Pole Mounting		
Environmental			
Operating	-40°C to +70°C (-40°F to +158°F)		
Temperature	Reduced Cellular Performance Above 60°C		
Storage Temperature	-40°C to +85°C (-40°F to +185°F)		
Ethernet Isolation	1.5 kV RMS		
Relative Humidity 0% to 95% (non-condensing) at 25°C/77°F			

Ordering Information

Model	Hardware	Frequency Bands*
		-L00E:
		B1/B3/B5/B7/B8/B20@LTE FDD,B38/B40/B41@LTE
	Wi-Fi: Yes	TDD, B1/B5/B8@WCDMA, B3/B8@GSM
	PoE: Yes	-L00AF:
	Cellular:	B2/B4/B5/B12/B13/B14/B66/B71@LTE FDD,
	<na>: No cellular</na>	B2/B4/B5@WCDMA
UG65	-L0xx: 4G LTE (CAT4)	-L00AU:
	LoRa Antenna:	B1/B2/B3/B4/B5/B7/B8/B28@LTE FDD, B40@LTE TDD,
	<na>: Internal Antenna</na>	B1/B2/B5/B8@WCDMA,B2/B3/B5/B8@GSM
	-EA: Internal Antenna +	-L01CE:
	1 × Antenna Connector	B1/B3/B5/B8@LTE FDD,B38/B39/B40/B41@LTE TDD,
		B1/B8@WCDMA, B34/B39@TD-SCDMA,
		BC0@CDMA2000 1×/EVDO, B3/B8@GSM

^{*}Please contact Milesight for more information about more frequency bands.

Xiamen Milesight IoT Co., Ltd.

4/F, No.63-2 Wanghai Road, 2nd Software Park Xiamen 361008, China Phone: +86-0592-5023060 Website: www.milesight-iot.com

Fax: +86-0592-5023065 Email: iot.sales@milesight.com

